
# **How To Talk To Your Hand Without Looking Stupid**

Ventriloquism is the art of making it appear that your voice is coming from somewhere other than yourself. One of the most common forms of ventriloquism is talking to your hand. While it may seem like a silly trick, ventriloquism can be a lot of fun and it's a great way to entertain your friends and family.

If you're interested in learning how to talk to your hand, there are a few things you'll need to do.



## Ventriloquism Made Easy: How to Talk to Your Hand Without Looking Stupid! by Jessica Swale

★ ★ ★ ★ ★ 4.5 out of 5 Language : English File size : 4164 KB : Enabled Text-to-Speech Screen Reader : Supported Enhanced typesetting: Enabled Word Wise : Enabled Print length : 111 pages Lending : Enabled



#### 1. Find a good hand puppet

The first step is to find a good hand puppet. The best hand puppets are made of soft, flexible materials that will move easily with your hand. You'll also want to choose a hand puppet that has a character that you can relate

to. If you're not sure what kind of hand puppet to get, you can always ask for help at a magic shop or online.

#### 2. Practice your voice

Once you have a hand puppet, you'll need to practice your voice. The key to good ventriloquism is to make your voice sound like it's coming from the hand puppet. To do this, you'll need to learn how to control your vocal cords and how to project your voice. You can practice your voice by reading aloud or by talking to yourself in a mirror.

#### 3. Learn how to move your hand

In addition to practicing your voice, you'll also need to learn how to move your hand. The way you move your hand will determine how realistic your ventriloquism looks. You'll need to practice moving your hand in a way that matches the words you're saying. You can practice your hand movements by following along with a video tutorial or by practicing in front of a mirror.

#### 4. Put it all together


Once you've practiced your voice and your hand movements, it's time to put it all together. Start by talking to your hand puppet in a simple voice. As you get more comfortable, you can start to add more complex movements and sound effects. With a little practice, you'll be able to talk to your hand without looking stupid.

#### Tips for talking to your hand

Keep your lips still. One of the biggest giveaways that you're ventriloquist is if your lips are moving when your hand puppet is talking.

- Use your diaphragm to project your voice. This will help your voice sound more natural and it will also help you to avoid straining your vocal cords.
- Practice, practice, practice. The more you practice, the better you'll become at ventriloquism.

Ventriloquism can be a lot of fun and it's a great way to entertain your friends and family. With a little practice, you can learn how to talk to your hand without looking stupid.



### Ventriloquism Made Easy: How to Talk to Your Hand Without Looking Stupid! by Jessica Swale


**★** ★ ★ ★ 4.5 out of 5 Language : English File size : 4164 KB Text-to-Speech : Enabled Screen Reader : Supported Enhanced typesetting: Enabled Word Wise : Enabled Print length : 111 pages : Enabled Lending





## **Unveiling the Truth: The Captivating Saga of The Elephant Man**

Embark on a poignant journey through the extraordinary life of Joseph Merrick, immortalized as the "Elephant Man," in this meticulously researched and deeply affecting...



## Memorable Quotations From Friedrich Nietzsche

Friedrich Nietzsche (1844-1900) was a German philosopher, cultural critic, composer, poet, and philologist. His...